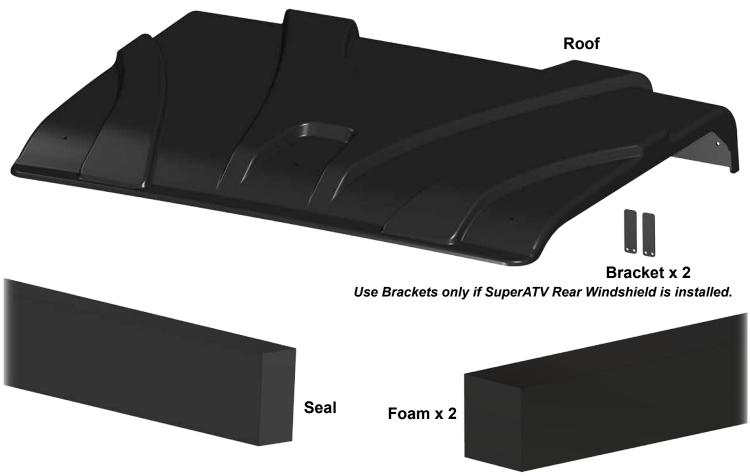


INSTALLATION INSTRUCTIONS

Roof: for Can-Am Defender

Machine has SuperATV Rear Windshield and Can-Am Front Windshield installed.



(Kit contents continue on following page)

(1) piece will be used if SuperATV Rear Windshield is NOT installed. Keep remaining piece for future use.

If Roof appears warped, place in direct sunlight for an hour. Roof will return to original molded shape.

Read instructions and view illustrations before beginning.



Thank You
For Choosing

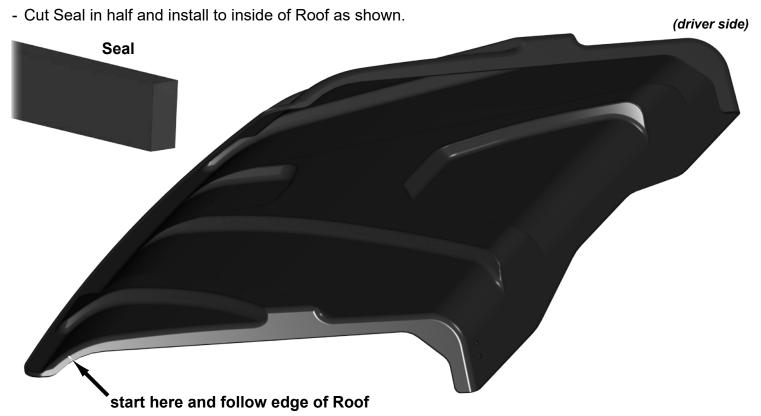
Liability Statement


SuperATV's® products are designed to best fit user's ATV/UTV under stock conditions. Adding, modifying, or fabricating any factory or aftermarket parts will void any warranty provided by SuperATV® and is not recommended. SuperATV's® products could interfere with other aftermarket accessories. If user has aftermarket products on machine, contact SuperATV® to verify that they will work together.

Although SuperATV® has thousands of satisfied customers, user should be aware that installing lift kits, long travel, or suspension kits, tires, etc. will change the ride of machine and may increase maintenance and part wear. Operating any off-road machine while, or after, consuming alcohol and/or drugs increases risk of bodily harm or death. No warranty or representation is made as to this product's ability to protect user from severe injury or death. SuperATV® urges operators and occupants to wear a helmet and appropriate riding gear at all times.

By purchasing and installing SuperATV® products, user agrees that should damages occur, SuperATV® will not be held responsible for loss of time, use, labor fees, replacement parts, or freight charges. SuperATV®, nor any 3rd party, will not be held responsible for any direct, indirect, incidental, special, or consequential damages that result from any product purchased from SuperATV®. The total liability of seller to user for all damages, losses, and causes of action, if any, shall not exceed the total purchase price paid for the product that gave rise to the claim.

SuperATV® will warranty only parts provided by SuperATV®. Any damage or problems with OEM housings, bearings, seals, or other manufacturers' products will not be covered by SuperATV®. SuperATV® parts and products are not warrantied if item was not installed properly, misused, or modified.







Install Brackets only if SuperATV Rear Windshield is installed.

- Replace current Brackets in Rear Windshield with Brackets included with Roof.
- Reuse hardware.




IN-ROOF-CA-DEF-001






IN-ROOF-CA-DEF-001

- Use provided Cable Tie Mounts and Cable Ties to secure wiring to Roof if applicable.





IN-ROOF-CA-DEF-001 6